

Tangra™ S Pro **410-430W**

N-type Bifacial Double Glass Mono Module



Bifacial technology enables additional energy harvesting from rear side (up to 30%)



30 years lifespan brings 10-30% additional power generation comparing with conventional P-type module



N-type solar cell has no LID naturally which can increase power generation



Excellent low irradiance performance.



Better light trapping and current collection to improve module power output and reliability.



Industry leading lowest thermal co-efficient of power.



Optimized electrical design and lower operating current for reduced hot spot loss and better temperature coefficient.



Certified to withstand: wind load (2400 Pa) and snow load (5400 Pa).



100% triple EL test enabling remarkable reduction of hidden crack rate of modules

PERFORMANCE INSURANCE

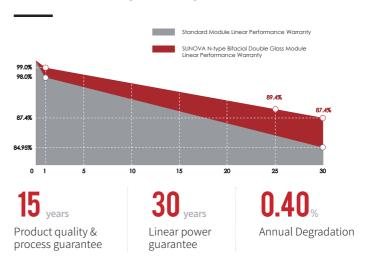






^{*} Optional performance warranty insurance. Please contact our local sales staff for more information

LINEAR PERFORMANCE WARRANTY



COMPREHENSIVE CERTIFICATES



ISO 9001: Quality Management System

ISO 14001: Environmental Management System Standard

ISO 45001: International Occupational Health and

Safety Assessment System Standard

SA 8000: 2014 Social Accountability Management System

Make it happen www.sunova-solar.com

^{*} Different markets have different certification requirements.

Also, the products are under rapid innovation.

Please confirm the certification status with regional sales representatives.

ELECTRIC CHARACTERISTICS



Model of modules	SS-BG410-54MDH(T)		SS-BG415-54MDH(T)		SS-BG420-54MDH(T)		SS-BG425-54MDH(T)		SS-BG430-54MDH(T)	
	STC	NOCT								
$\operatorname{Maximum\ power} - \operatorname{P}_{\operatorname{mp}}(\operatorname{W})$	410	305	415	309	420	313	425	317	430	320
Open-circuit voltage $-V_{oc}(V)$	37.31	35.22	37.42	35.32	37.58	35.48	37.75	35.63	38.07	35.94
Short-circuit current $-I_{sc}(A)$	13.80	11.15	13.87	11.20	13.93	11.25	13.99	11.30	14.00	11.31
${\it Maximum power voltage-V_{mp}(V)}$	31.38	29.38	31.59	29.57	31.91	29.87	32.22	30.16	32.49	30.41
${\rm Maximum\ power\ current} - {\rm I}_{\rm mp} ({\rm A})$	13.07	10.40	13.14	10.45	13.16	10.48	13.19	10.50	13.24	10.53
Module efficiency $-\eta_m$ (%)	21.0%		21.3%		21.5%		21.8%		22.0%	

STC (Standard Testing Conditions): Irradiance 1000W/m², Cell Temperature 25 °C , Spectra at AM1.5

NOCT (Nominal Operating Cell Temperature): Irradiance 800W/m², Ambient Temperature 20°C, Spectra at AM1.5, Wind at 1m/s

ELECTRICAL CHARACTERISTICS WITH DIFFERENT POWER BIN (REFERENCE TO 13.5% IRRADIANCE RATIO)

Peak Power (Pmax) (W)	454	460	465	471	476
Open Circuit Voltage (V_{oc}) (V)	37.31	37.42	37.58	37.75	38.07
Short Circuit Current (I _{sc}) (A)	15.29	15.36	15.43	15.50	15.52
MPP Voltage (V _{mp}) (V)	31.38	31.59	31.91	32.22	32.49
MPP Current (I _{mp}) (A)	14.48	14.56	14.59	14.61	14.67

STRUCTURAL CHARACTERISTICS

Module size (L*W*H)	1722 x 1134 x 30 mm				
Weight	24.2 kg				
Cell	108 cells, N-type Monocrystalline 182 x 91 mm				
Front glass	2.0mm, Anti-Reflection Coating				
Back glass	2.0mm, Heat Strengthened Glass				
Frame	Anodized aluminum alloy				
Junction box	IP68, 3 diodes				
Output wire	4.0 mm ²				
Wire length	300mm/1200mm/customized				
Connector	MC4 Compatible				
Packing Specification	36pcs/Pallet; 936 pcs/40'HQ				


OPERATING PARAMETERS

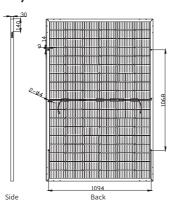
Power tolerance (W)	(0,+5)
Maximum system voltage (V)	1500
Maximum rated fuse current (A)	30
Current operating temperature (°C)	-40~+85 °C
Mechanical load	5400 Pa / 2400 Pa

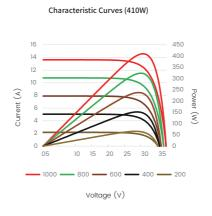
TEMPERATURE RATINGS

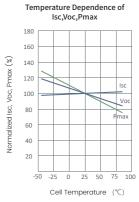
Temperature coefficient (P _{max})	-0.32%/°C
Temperature coefficient (V _{oc})	-0.26 %/°C
Temperature coefficient (I_{sc})	+0.046 %/°C
Nominal operating cell temperature	43±2°C

MODULE DIMENSIONS (MM)









 $^{^{\}star}$ The unma rance is ± 1 mm Length shown in mm



Web: www.sunova-solar.com

 $\hbox{\hbox{$E$-mail:} info@sunova-solar.com}$

Make it happen SD202305001EN

^{*}The technical parameters contained in this datasheet may deviate slightly, Sunova Solar does not guarantee that they are completely accurate. Varying optional data could be for different regions or prices. Please contact commercial people for confirmation. Due to continuous innovation, research and development and product improvement, Sunova Solar reserves the right to adjust the information in this datasheet at any time without prior notice. The customer should obtain the latest version of datasheet when signing the contract and make it an integral part of the binding contract signed by both parties. The Chinese (or other language) translation files of this datasheet are for reference only. If there is any inconsistency between the English version and the Chinese version (or other language versions), the English version shall prevail.